CORONATION MONEY MARKET FUND

CORONATION TRUST IS EARNED!

ASISA Fund Category South African - Interest Bearing - SA

Money Market 01 October 1999 R 7.69 billion

Benchmark Alexander Forbes 3-month (SteFl) Index
Portfolio manager/s Nishan Maharaj, Mauro Longano and

Sinovuyo Ndaleni

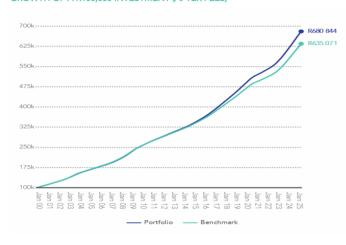
PERFORMANCE AND RISK STATISTICS


Launch date

Fund size

ΝΔΜ

GROWTH OF A R100,000 INVESTMENT (AFTER FEES)

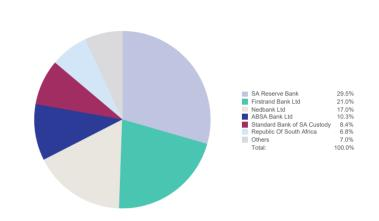




PORTFOLIO DETAIL

CREDIT EXPOSURE

As at 31 Dec 2024



PERFORMANCE FOR VARIOUS PERIODS (AFTER FEES)

	Fund	Benchmark	Active Return
Since Launch (unannualised)	580.8%	535.1%	45.8%
Since Launch (annualised)	7.8%	7.5%	0.3%
Latest 20 years (annualised)	7.2%	6.8%	0.4%
Latest 15 years (annualised)	6.6%	6.1%	0.5%
Latest 10 years (annualised)	7.0%	6.3%	0.6%
Latest 5 years (annualised)	6.4%	5.9%	0.5%
Latest 3 years (annualised)	7.7%	7.2%	0.5%
Latest 1 year	8.4%	8.1%	0.4%
Year to date	1.3%	1.2%	0.1%

MATURITY PROFILE DETAIL

Maturity Bucket	28 Feb 2025
0 to 3 Months	54.1%
3 to 6 Months	16.6%
6 to 9 Months	21.1%
9 to 12 Months	8.2%

Modified Duration in years	0.20
----------------------------	------

RISK STATISTICS SINCE LAUNCH

	Fund	Benchmark
Annualised Deviation	0.6%	0.7%
Sharpe Ratio	(0.10)	N/A
Maximum Gain	580.8%	N/A
Maximum Drawdown	N/A	N/A
Positive Months	100.0%	N/A

The price of each unit is aimed at a constant price of 100 cents per unit. The total return to the investor is primarily made up of interest received but, may also include any gain or loss made on any particular instrument. In most cases this will merely have the effect of increasing or decreasing the daily yield, but in particular containing the price of the price o

	Fund	Date Range
Highest annual return	12.9%	Aug 2002 - Jul 2003
Lowest annual return	3.9%	Sep 2020 - Aug 2021

INCOME DISTRIBUTIONS

Declaration	Payment	Amount	Yield
28 Feb 2025	03 Mar 2025	0.60	8.10
31 Jan 2025	03 Feb 2025	0.66	8.06
31 Dec 2024	02 Jan 2025	0.65	8.12
30 Nov 2024	02 Dec 2024	0.64	8.37
31 Oct 2024	01 Nov 2024	0.68	8.50
30 Sep 2024	01 Oct 2024	0.68	8.59
31 Aug 2024	02 Sep 2024	0.70	8.69
31 Jul 2024	01 Aug 2024	0.71	8.68
30 Jun 2024	01 Jul 2024	0.69	8.77
31 May 2024	03 Jun 2024	0.71	8.81
30 Apr 2024	02 May 2024	0.69	8.80
31 Mar 2024	02 Apr 2024	0.71	8.73

MONTHLY PERFORMANCE RETURNS (AFTER FEES)

	Jan	Feb	Mar	Apr	May	Jun	Jul	Aug	Sep	Oct	Nov	Dec	YTD
Fund 2025	0.66%	0.60%											1.26%
Fund 2024	0.70%	0.66%	0.72%	0.69%	0.71%	0.69%	0.71%	0.70%	0.68%	0.68%	0.64%	0.65%	8.57%
Fund 2023	0.62%	0.57%	0.63%	0.63%	0.67%	0.67%	0.69%	0.70%	0.69%	0.71%	0.69%	0.70%	8.28%
Fund 2022	0.36%	0.33%	0.37%	0.37%	0.41%	0.41%	0.45%	0.49%	0.50%	0.55%	0.55%	0.62%	5.56%
Fund 2021	0.31%	0.28%	0.30%	0.33%	0.33%	0.33%	0.34%	0.35%	0.35%	0.33%	0.33%	0.35%	4.01%

Issue date: 2025/03/12 Please refer to page 4 of the Comprehensive Fact Sheet for important additional infomation, including change in cost disclosures.

Client Service: 0800 22 11 77 Email: clientservice@coronation.com Website: www.coronation.com Minimum Disclosure Document Page 2/4